MEDICAL IMAGING Imaging Solutions

Medis[®] Suite XA

All-in-one solution for anatomical & functional cardiovascular X-ray quantitative analyses

Medis Suite XA is X-ray image post-processing software solution that offers 2D and 3D analysis of the coronary arteries, peripheral arteries and of the ventricles. 7 modules are available in Medis Suite XA, different module combinations can be selected based on your clinical needs

FOR QUANTIFIED CLINICAL DECISIONS

 Offers quantified measurements of coronary/ peripheral artery anatomy and heart function

WORKFLOW EFFICIENCY

One simple workflow for all applications, easy acquisition and analysis

ROBUST PLATFORM

• Robust Medis Suite platform, which integrates browsing, analysing and reporting

WHICH MODULES IN MEDIS SUITE XA?

- ANATOMY
 - 3D QCA Single Vessel
 - 3D QCA Bifurcation
 - 2D QCA Single Vessel
 - 2D QVA Single Vessel
- HEART FUNCTION
 - LV Monoplane
 - LV Biplane
 - RV Biplane

WHAT IS NEW IN MEDIS SUITE XA?

• Auto selection of the optimal ED frame, supported by AI, in all the QCA solutions

AI DEEP LEARNING IN MEDIS SUITE XA

ALL-IN-ONE SOLUTION FOR YOUR DAILY XA ROUTINE



FOR QUANTIFIED **CLINICAL DECISIONS**

- Validated results
- Applicable for coronary, . bifurcation and peripheral vessels
- For analysis of heart function

WORKFLOW EFFICIENCY


- One streamlined workflow for all modules •
- Only standard angiograms needed •
- Independent of X-ray Vendor •

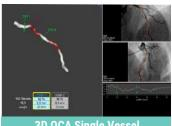
ROBUST PLATFORM

- Medis Suite platform offers role-based access control •
- Integrated viewing, analyzing and reporting
- Offers repository management and data handling •

MEDIS® SUITE XA OFFERS

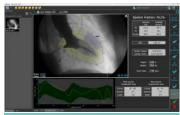






3D QCA Single Vessel





LV Monoplane



Legal Statements

Medis Suite and QAngio XA have market clearance for USA, Canada, EU, Australia, Japan and South Korea. QAngio XA 3D (incl. QFR) has market clearance for the USA, Canada, EU, Australia, Brazil, Malaysia, Singapore, Indonesia and South Korea. Market clearance in Japan is pending.

Medis Medical Imaging Systems BV

Schuttersveld 9, 2316 XG Leiden P.O. Box 384, 2300 AJ Leiden, The Netherlands P +31 71 522 32 44 F +31 71 521 56 17 E sales@medisimaging.com

Medis Medical Imaging Systems Inc. 9360 Falls of Neuse Road, Suite 103 Raleigh, NC 27615-2484, USA P +01 (919) 278 7888 F +01 (919) 847 8817 E us-sales@medisimaging.com © 2022, Medis Medical Imaging Systems BV 8.22.200.40.5



@MedisImaging

@Medis Medical Imaging

